SME Access Point Datasheet

AP730-L, AP720-L, AP710 & AP210-L



Ruijie Networks Co., Ltd.

For further information, please visit our website https://www.ruijienetworks.com





Product Overview

In today's SME environment landscape, there are many challenges facing by business owner to provide good performance yet highly reliable Wi-Fi network to cater the internal business requirement as well as offers guest Wi-Fi services to visitor. Few common challenges of customers:

- Insufficient budget for Wi-Fi
- · Require simple Wi-Fi deployment
- Lack of IT staff to manage the Wi-Fi
- Customers complain about the Wi-Fi

Ruijie truly understands the challenges of to have best class of Wi-Fi in SME environment. With the dual-band access points of the Ruijie SME AP Series, cost effective way to increase your overall Wi-Fi network operational efficiency and enable highly secure wireless for employee and quest access.

Overview

In today's fast-changing business environment, a reliable and high-performance Wi-Fi infrastructure plays a vital role to ensure the business continuity.

Ruijie AP730-L with unique Wave 2 Tri-band deign is optimized for high density user in SME environment which catering upto 768 users without any issue.

Ruijie AP720-L (11ac Wave2) and AP710 are purpose-built indoor wireless access points designed for small and medium-sized business (SME).







AP210-L

Highlights

- Maximize ROI (Lifetime Free Cloud Management & WIS Optimization Service)
- Hybrid Management (Cloud / Controller / Standalone)
- Fast Provisioning by Ruijie Cloud Mobile APP
- Automated Radio Optimization by Big Data Technology
- Stylish Design (Integrated Antenna)
- 3-Year Hardware Warranty



Enterprise Experience for SME

Free Ruijie Cloud

A free public cloud services from Ruijie to provide a centralized device management platform for SME customer. It provides single pane of glass to deploy, manage & optimize your wired and wireless equipment without need of specialized IT staff.

Ruijie Cloud also offers an integrated mobile APP to help you deploy and monitor your network on-the-go.

Enterprise Support for SME

Ruijie's SME products are all bundled with an exclusive 3-year product warranty free of charge. Ruijie customers can also enjoy the complimentary professional online support which is staffed with Ruijie certified experts to respond to your problems efficiently.

Product Features

Perfect for High Density Wi-Fi

Ruijie AP730-L is specially designed for dense Wi-Fi usage environment like Restaurant, Hotel Reception & Conference Room, Student Lecture Hall, etc. Upto 768 clients per AP supported by AP730-L, max wireless throughput upto 2130Mbps, this is take advantage of IEEE 802.11ac Wave 2 standard (WiFi 5) and unique Tri-band radio design, with single 2.4G radio and dual 5G radio for client access at concurrent, each radio can effectively load balance the traffic without bring additional interference for the environment.







Max 768 Client per AP supported by AP730-L

Flexible Hybrid Management

Ruijie SME AP offers the flexibility for SME to choose the mode of management. There are 3 different management modes for selection. For the Ruijie Cloud option, no extra cost or firmware upgrade is required, which saves company expenses and time.





Selection between Ruijie Cloud and Hardware Controller

In some cases, a local on-premise wireless controller is required due to some business requirement. Ruijie SME AP allows the flexibility according to customer preference, the AP can be either managed by Ruijie Cloud or on-premise wireless controller.

Category	Ruijie Cloud	Hardware Controller	
Application Scenarios	SME, Retail, Boutique Hotel	Enterprise, High Density Wi-Fi	
Deployment Mode	Cloud-based (Zero Provisioning)	On-premises Hardware	
Pricing Model	FREE ¹	Sold Separately	
Managed Devices	Unlimited	Varies by Hardware Model	
Device Management	AP /Switches/Gateway ²	AP only	
RF Optimization	Basic	Advanced (WIS)	
Roaming	Yes	Yes	
Mobile Operation	Yes	Yes	
Captive Portal	Yes	Yes	

Ruijie Cloud and Hardware AC Comparison

Performance Guarantee (Tolly® Certified)

Tolly Group is one of the reputable 3rd party independent performance testing organization. Over 65% of Fortune 100 Companies turn to Tolly Reports to assist in strategic technology decisions.

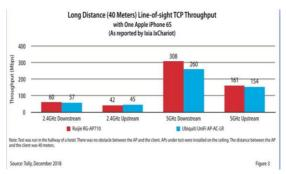
The Ruijie SME Wireless Access Point performance is further validated in Tolly certified report. We have outperformed other major vendor flagship wireless access point in the real-world performance rating.

| Video Streaming User | Experience Score (1 to 10) | Lagging Time (seconds) - Lagging Percentage Less is better | Less is be

Note: Clients were In1:1 Android tablets. The test planform included one management server which integrated the video streaming server, and the Android app on each client. Once engineers launched the test, all clients started streaming the 2.1Mbps bitsete 72(p) video in the app over the AP at the same time using unicast. See Figure for the test en

On 32 & 100 Client Test: Ruijie AP result upto 90% LESS video lag time (vs Ubiquiti and Huawei)

Wi-Fi Roaming Test: Ruijie AP result zero packet loss in Layer 2 & 3 Roaming (vs Ubiquiti)



Long Distance Test: Ruijie AP result 15% better performance (vs Ubiquiti)

Stylish Design

SME APs all employ a simplistic and stylish design to fit different scenarios. The APs feature an integrated antenna design and hidden LAN port along with hidden cabling to hide the messy wires, which gives a professional and simplistic deployment style that is less noticeable.



Hidden LAN Port Design for AP720-L/AP710 (left-side), AP210-L (right-side)

PPSK Enterprise Authentication¹

For internal staff, it is hassled to maintain the pre-defined PSK and distribute among them. Especially for offboarding employee, potential Wi-Fi PSK leaked out could be harmful to your network.

With Ruijie PPSK, you now can easily provide different Wi-Fi password for each user. It tied to individual end user devices like laptop or smartphone and the same password can't be used by other. Possibility of Wi-Fi password leak out eliminated completely.

¹Ruijie Cloud or Hardware Controller required





Simple and Effective Wireless Security Practice

Social Media Login²

Social media is huge part of our lives, it is easier to and more convenient to let your guest login to your Wi-Fi by using their social media credential. Ruijie Cloud provides an ease of use integrated Facebook for guest Wi-Fi login.

A simple captive portal with Facebook login button can be built easily by using step by step wizard. No web programming skill is required!



Simple Captive Portal with Facebook Login Button

Fast Provisioning³

Ruijie Cloud provides a mobile APP which allows devices onboarding and provisioning completed by just 4 simple steps. Typically, it takes less than 5 minutes from unboxing Ruijie wireless access point to Wi-Fi up and running, which significantly simplifies Wi-Fi deployment.



4-step Fast Provisioning

Mobile Operation On-The-Go⁴

Ruijie Cloud offers an innovative breakthrough which allows device operation and management from your smartphones at your fingertips. Now you can monitor your Wi-Fi user experience, traffic and client analysis anytime and anywhere. An alarm notification will be pushed to your smartphone if there's device issue found in your network. It helps SME business to know and understand the real time situation of Wi-Fi network.

²Ruijie Cloud required

³Ruijie Cloud required

⁴Ruijie Cloud required





Monitoring Wi-Fi Networking Using Your Smartphone

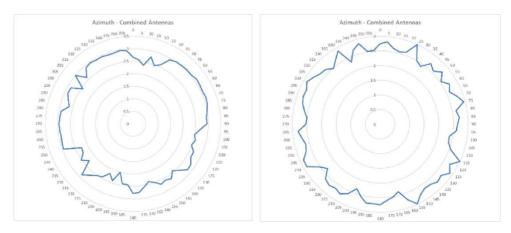
Warranty Information

All Ruijie enterprise access points come with 3-year warranty. For better investment protection, the RG-AP730-L, RG-AP720-L and RG-AP710 Access Points model are available for Limited Lifetime Warranty (LLW) extensions. For more details, please visit https://www.ruijienetworks.com/support/servicepolicy.

Antenna Patterns

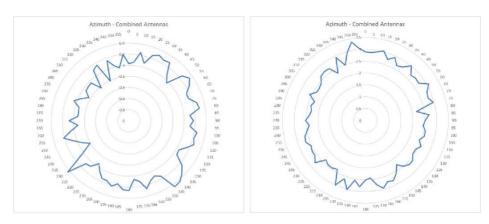
Horizontal planes (top view)

Below are the RG-AP730-L/720-L/710 series 2.4GHz and 5GHz azimuth antenna patterns:

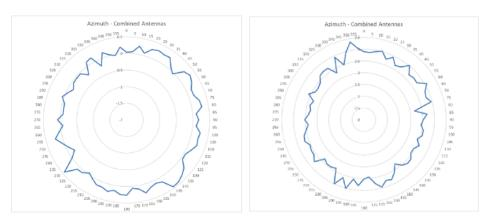


RG-AP730-L 2.4GHz (Left) and 5GHz (Right) Azimuth Antenna Patterns





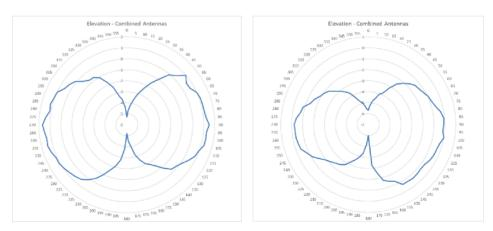
RG-AP720-L 2.4GHz (Left) and 5GHz (Right) Azimuth Antenna Patterns



RG-AP710 2.4GHz (Left) and 5GHz (Right) Azimuth Antenna Patterns

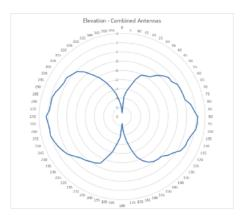
Vertical (elevation) planes (side view, AP facing down)

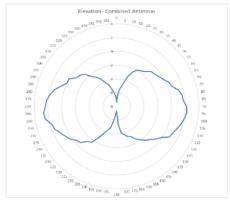
Below are the RG-AP730-L/720-L/710 series 2.4GHz and 5GHz elevation antenna patterns:



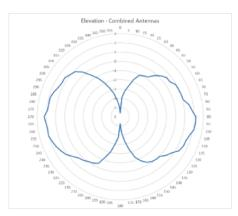
RG-AP730-L 2.4GHz (Left) and 5GHz (Right) Elevation Antenna Patterns

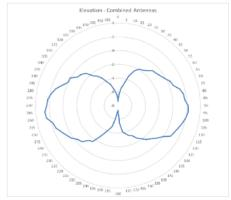






RG-AP720-L 2.4GHz (Left) and 5GHz (Right) Elevation Antenna Patterns





RG-AP710 2.4GHz (Left) and 5GHz (Right) Elevation Antenna Patterns

Technical Specifications

Model		Ruijie AP730-L	Ruijie AP720-L	Ruijie AP710	Ruijie AP210-L
Target Deployment Type		SME High Density Wi-Fi Indoor Ceilir	Retail Chain Store, Small & Medium- sized Business Office, Boutique Hotel		
	Radio	Tri-band (2.4G+5G +5G)	Concurrent Dual-band		Single- band
	Protocol	802.11a/b/g Wave2	/n/ac	802.11a/b/ g/n/ac	802.11b/g/ n
Basic Spec	Operating Bands	802.11b/g/n: 2.4GHz to 2.483GHz 802.11a/n/ac: 5.150GHz to 5.350GHz, 5.47GHz to 5.725GHz, 5.725GHz to 5.850GHz (vary depending on countries)		802.11b/ g/n: 2.4GHz to 2.483GHz	
Antenna		Built-in Omr	ni-directional A	intenna	

	Antenna Gain	2.4G: 3dBi 5G: 3dBi	2.4G: 3dBi		
Basic Spec	Max Throughput	Maximum throughput of 2.4G: 400Mbps Maximum throughput of 5G: 1.73Gbps Maximum throughput per AP: 2.13Gbps	Maximum throughput of 2.4G: 300Mbps Maximum throughput of 5G: 867Mbps Maximum throughput per AP: 1167Mbps	Maximum throughput of 2.4G: 300Mbps Maximum throughput of 5G: 867Mbps Maximum throughput per AP: 1167Mbps	Maximum throughput of 2.4G: 300Mbps Maximum throughput per AP: 300Mbps
	Modulation	OFDM: BPSK@6/9Mbps, QPSK@12/18Mbps, 16-QAM@24Mbps, 64-QAM@48/54Mbps DSSS: DBPSK@1Mbps, DQPSK@2Mbps, CCK@5.5/11Mbps MIMO-OFDM: BPSK, QPSK, 16QAM, 64QAM, 256QAM			OFDM: BPSK@ 6/9Mbps, QPSK@ 12/18Mbps, 16-QAM@ 24Mbps, 64-QAM@ 48/54Mbps DSSS: DBPSK@ 1Mbps, DQPSK@ 2Mbps, and CCK@ 5.5/11Mbps MIMO- OFDM: BPSK, QPSK, 16QAM, 64QAM
	Receiver Sensitivity	11b: -96dBm (1MI -93dBm (5MI -89dBm (11N 11a/g: -91dBm (6MI -85dBm (24N -80dBm (36N -74dBm (54N 11n: -90dBm (MC -70dBm (MC -70dBm (MC -68dBm (MC -68dBm (MC -63dBm	ops), Mbps), Mbps), Mbps), Mbps), Mbps), S0), S7), S8), S15) S0), S9)		11b: -96dBm (1Mbps), -93dBm (5Mbps), -89dBm (11Mbps) 11g: -91dBm (6Mbps), -85dBm (24Mbps), -80dBm (36Mbps), -74dBm (54Mbps) 11n: -90dBm (MCS0), -70dBm (MCS7), -89dBm (MCS7), -89dBm (MCS8), -68dBm

Basic Spec	Spatial Streams Maximum Transmit Power	2x2 100mW	2x2	2x2	2x2
		ID44			
IP Rating Ports		IP41 1 10/100 /1000 BASE-T Ethernet uplink, Port LAN1 supports PoE+, 1 Console Port	1 10/100/1000BASE-T BA Ethernet uplink, Eth Port LAN1 supports PoE, up 1 Console Port Po		1 10/100 BASE-T Ethernet uplink, Port LAN1 supports PoE
Power (DC Power adapters should be purchased from third-party vendors	Power Supply	local power supply (DC 48V/0.6A) PoE (802.3at)	local power su 5V/3A) PoE (802.3af)		local power supply (DC 12V/1A) PoE (802.3af)
separately if needed.)	Power Consumption	<25.5W	<12.95W		<7.5W
	Maximum clients per AP	768	256		128
	BSSID capacity	48	32		16
WLAN	Remote Intelligent Perception Technology (RIPT)	Support			
	Intelligent load balancing based on the number of users or traffic	Support			
	STA control	Support			
	Bandwidth control	Support			
	Band Steering (5G Priority)	Support N/A			

Security	PSK, Web, 802.1x authentication PPSK authentication Data encryption PEAP authentication User isolation Rogue AP detection and countermeasure RADIUS Wireless Intrusion Detection System(WIDS) Wireless Intrusion Prevention System (WIPS)	Support Support N/A WPA (TKIP), WPA2 (AES), WPA-PSK, and WEP (64 or 128 bits) Support Support Support Support Support Support Support
	IPv4 address	Static IP address or DHCP reservation
Routing	IPv6 address	Manual or automatic configuration
	Multicast	Multicast to unicast conversion
Management and	Network management Cloud AC	SNMP v1/v2C/v3, Telnet, TFTP, Web management
Maintenance	management FAT/FIT	Support
	switching	Support
	Lock	Support
External Characteristics	LED Indicators	1 LED indicator (red, green, blue, orange, and flashing modes, breathing flashing mode for smart device access, and the indicator can be switched off to enable silence mode)



Relevant Standard	Wi-Fi Alliance Certification	Support				
	Radio Standard	EN300 328 EN301 893				
	EMC Standard	GB9254, EN301 489-1, EN301 489-17, EN 55032, EN 61000, EN 55035				
	Safety Standard	GB4943 EN/IEC 60950-1				
Specifications	Dimensions (W x D x H) (mm)	230x230 x42	194 × 194 × 37	175*175 *25.8		
	Weight	1.3kg	0.42kg	0.35kg		
Work Environment	Temperature	Operating Temperature: -10°C to 50°C Storage Temperature: -40°C to 70°C Operating Temperature: -10° -10° -10° -10° -10° -10° -10° -10°		Operating Tempera -ture: -10°C to 45°C Storage Tempera -ture: -40°C to 70°C		
	Humidity	Operating Humidity: 5% to 95% (non-condensing) Storage Temperature: 5% to 95% (non-condensing)				



Application Scenarios

1. Ruijie Cloud

Ruijie SME AP series is designed for the simplicity and ease of use application in many SME scenarios including small offices, boutique hotel, retail store and etc. We are helps SME to streamline the IT operational efficiency, reduce the Wi-Fi deployment complexity with cost effective approach. Ruijie Cloud Service is Ruijie's easy and efficient cloud solutions for chain stores, small and medium-sized businesses and boutique hotels. The solutions include equipment deployment, monitoring, network optimization and operational lifecycle management, enabling customers with simple plug-and-play deployment, operation and maintenance.

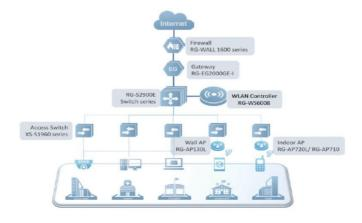


Ruijie Cloud Solution Highlights

2. Hardware Controller

For higher performance or stringent security scenarios, Ruijie offers the on-premise hardware controller option for flexible management. Ruijie provides comprehensive cost-effective enterprise-grade network solution to SME market, consisting of switches, wireless, gateways, security, etc. The solution provides customers with scenario-based AP options (indoor/wall AP), flexible WLAN management, reliable switch design with conformal coating protection, Layer 7 application protection and web filtering.

Ruijie WS6008 can be deployed as the wireless controller which simplifies the management of your wireless network by serving as a single point of management for all the access points in the network. Ruijie WS6008 supports up to maximum of 200 manageable access points, hence it increases the scalability and ensures your IT investment protection. Ruijie WS6008 offers full range of enterprise Wi-Fi features including rouge AP mitigation, automated Wi-Fi optimization (WIS), flexible authentication modes (web authentication, 802.1X), etc.



Comprehensive Solution for SME Market



Ordering Information

Model	Description
RG-AP730-L	Indoor 802.11ac Wave 2 Access Point, Tri-band (2.4G+5G+5G), 2 spatial streams, access rate up to 2.130Gbps, 1 10/100/1000BASE-T uplink port; Bundled with Ruijie Cloud Service lifetime license (PoE adapters are sold separately, which could be purchased from Ruijie while DC Power adapters should be purchased from third-party vendors separately if needed)
RG-AP720-L	Indoor 802.11ac Wave 2 Access Point, dual-radio, dual-band, 2 spatial streams, access rate up to 1.167Gbps, 1 10/100/1000BASE-T uplink port; Bundled with Ruijie Cloud Service lifetime license (PoE adapters are sold separately, which could be purchased from Ruijie while DC Power adapters should be purchased from third-party vendors separately if needed)
RG-AP710	Indoor 802.11ac Access Point, dual-radio, dual-band, 2 spatial streams (2.4GHz), access rate up to 1.167Gbps, 1 10/100/1000BASE-T uplink port; Bundled with Ruijie Cloud Service lifetime license. (PoE adapters are sold separately, which could be purchased from Ruijie while DC Power adapters should be purchased from third-party vendors separately if needed)
RG-AP210-L	Indoor 802.11n Access Point, 2 spatial streams (2.4GHz), access rate up to 300Mbps, 1 10/100BASE-T uplink port; Bundled with Ruijie Cloud Service lifetime license. (PoE adapters are sold separately, which could be purchased from Ruijie while DC Power adapters should be purchased from third-party vendors separately if needed)
Optional	
RG-WS6008	WS Series Wireless Controller, 6 1000BASE-T ports, 2 1000BASE-T/1000BASE-X ports (combo), 32 Aps License by default, maximum 200 APs or 400 Wall Aps License





Ruijie Networks Co., Ltd.

For further information, please visit our website https://www.ruijienetworks.com

All rights are reserved by Ruijie Networks Co., Ltd. Ruijie reserves the right to change, modify, transfer, or otherwise revise this publication without notice, and the most current version of the publication shall be applicable.